










... with space-saving pallet return in the lower run





Feeding and Buffering Workpieces in the Tightest Spaces.


The SPU 2040 is an accumulating pallet recirculation system for cost-effective interlinking, feeding, buffering, positioning and separation of workpieces in the tightest of spaces with automatic workpiece carrier recirculation. The system's sturdiness and wide range of variants makes it suitable for virtually all automation and material flow applications.


The SPU 2040 allows for acyclic operation (i.e. independent of the infeed cycle) with automatic recirculation of the workpiece carriers. The workpieces on the workpiece carriers are transported by the flat top chain along the upper transport level. They are then available at the start of the belt to be loaded with new workpieces. This eliminates the need for a second conveyor level or lift-and-lower units with complex control elements. It also eliminates the need to load the workpiece carriers on the belt, whether manually or automatically.

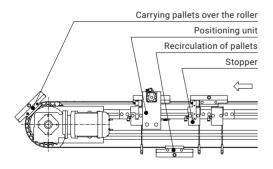



Benefits of the SPU 2040

- Cost-effective and very compact interlinking of two machining stations
- Reliable and dynamic feeding, buffering, positioning and separating
- Compact design with space-saving recirculation of workpiece carriers below the transport level
- Buffering capability compensates for different cycle times within the production line
- Built from proven mk modules and a variety of workpiece carriers for outstanding flexibility
- Transfer lines from 2 to 10 m in length
- Speeds from 4 to 15 m/min
- Low maintenance and wear





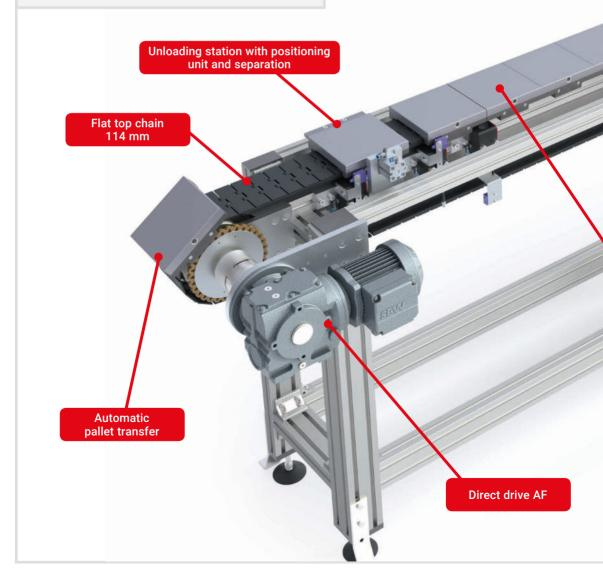




Properties

- √ Cost-effective and very compact interlinking of two
 machining stations
- √ Reliable and dynamic feeding, buffering, positioning and separating
- √ Automatic, space-saving pallet return below the conveyor level
- ✓ Variable pallets can be adapted to customer requirements

Loading and unloading station for processing parts with positioning unit and separation





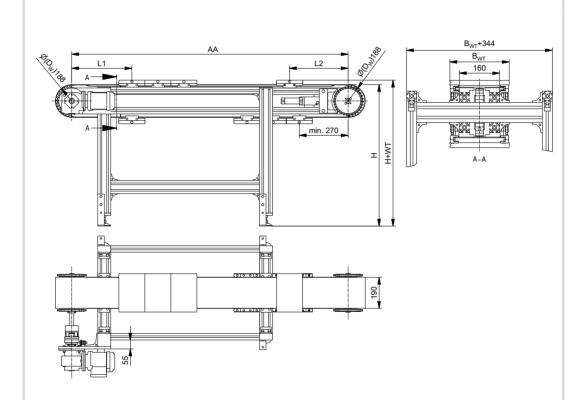


Single line - 114 chain width B_{WT}+180 min. 270 Drawing shows example AF drive

Technical data		
Axis distance AA	1.700 - 10.000 mm	
Pallet width B _{WT}	160 mm	
Chain width	114 mm	
Length L1 min.	AC drive: 300 mm, AF drive: 365 mm	
Length L2 min.	495 mm	
Conveyor height H min.	AC drive: 800 mm depending on motor orientation and motor size AF drive: 465 mm	
Speed	4 up to 15 m/min	
Total load max.	300 kg, depending on the speed	



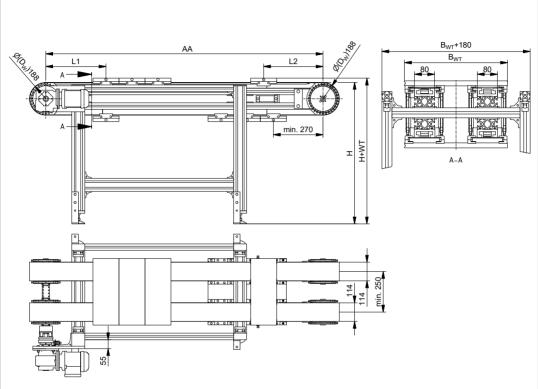
Single line – 190 chain width



Drawing shows example AF drive

Technical data		
Axis distance AA	1.700 - 10.000 mm	
Pallet width B _{WT}	min. 236 mm, others on request	
Chain width	190 mm	
Length L1 min.	AC drive: 300 mm, AF drive: 365 mm	
Length L2 min.	495 mm	
Conveyor height H min.	AC drive: 800 mm depending on motor orientation and motor size AF drive: 465 mm	
Speed	4 up to 15 m/min	
Total load max.	300 kg, depending on the speed	

Dual-line or double-line



Drawing shows example double-line

	_		
т.	-6-	 ıl da	

Axis distance AA	1.700 - 10.000 mm
Pallet width B _{WT}	Dual-line: per line 160 mm / double-line: min. 410 mm
Line spacing	min. 250 mm, max. depending on the product and pallet
Chain width	114 mm
Length L1 min.	AC drive: 300 mm, AF drive: 365 mm
Length L2 min.	495 mm
Conveyor height H min.	AC drive: 800 mm depending on motor orientation and motor size AF drive: 465 mm
Speed	4 up to 15 m/min
Total load max.	Dual-line for independent, asynchronous operation: 600 kg (300 kg/line), depending on the speed Double-line for coupled, synchronous operation: 450 kg, depending on the speed





Pallet

Different versions of the pallet are available for different requirements. In double-line systems, the pallet width depends on the conveyor width. The workpiece fixture must be known in advance to determine the centre of gravity.

Technical data

- Support plates made from aluminium plates or Series 40 aluminium profiles
- Lateral positioning slot and positioning socket ensure high positioning precision
- POM wear strip
- Permitted max. tare weight = unladen weight (pallet and workpiece fixture)

Single-line and dual-line conveyor

Fixture height	Perm. max. tare weight	
up to 75 mm	12 kg	
up to 100 mm	10 kg	
up to 125 mm	8 kg	
> 125 mm	6 kg	

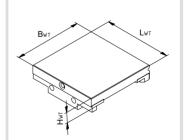
Double-line conveyor

Fixture height	Perm. max. tare weight
up to 75 mm	20 kg
up to 100 mm	16 kg
up to 125 mm	12 kg
> 125 mm	10 kg

Pallet (WT) aluminium plate



Aluminium support plate with hard plate coating



for single-line and dual-line

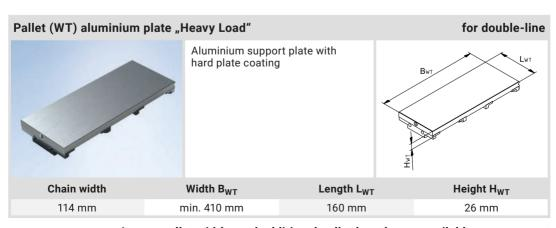
Chain width	Width B _{WT}	Length L _{WT}	Height H _{WT}
114 mm	160 mm	160 mm	26 mm
190 mm	236 mm	160 mm	26 mm

Larger pallet widths and additional pallet lengths are available upon request

SPU 2040 Components











Transfer lines



Stoppers



SPU 2040 Components

Separators

Separator top Stroke 9 mm

Separator bottom

Stroke 15 mm



Properties

- Undamped stopping/separating
- Electrical cylinder detection (inductive optionally available)
- Equipment options: detection of one or both switch settings of the stopper cylinder plus detection of one or two pallets
- Permitted total load at 6 bar up to v = 6 m/min: 100 kg up to v = 9 m/min: 75 kg up to v = 12 m/min: 60 kg up to v = 15 m/min: 50 kg

Positioning unit with separation

Stroke stopper 9 mm

Properties

- Undamped stopping/separating
- Electrical cylinder detection (inductive optionally available)
- Equipment options: detection of one or both switch settings of the stopper cylinder
- Lifting force (pallet + fixture + product + counterpressure processing):
- max. 140 N at 4 bar
- max. 210 N at 6 bar
- Greater lifting force available depending on customer requirements
- Precise positioning of ±0.2 mm

Tail with automatic tensioning device



Properties

- Pneumatic operation
- Tensioning device guided by linear roller bearings and guide rods
- Vulkolan cleat pads ensure secure transferring (prevents contamination of the discs by liquid or dulling media)
- 40 mm tensioning distance
- Min. 4 bar required
- Optimal tensioning pressure at 6 bar





Drive versions

Vulkolan cleat pads ensure secure transfer of pallets over the tail. The pallets are then automatically recirculated below the conveyor level to save space. Divided cleat pads allow for easy replacement.

AF - Direct head drive



- Flange-mounted hollow shaft motor
- Conveyor speeds between 4 to 15 m/min depending on the required cycle time of the pallets
- Location: left or right of the conveyor line
- The drive sprocket wheel is connected to the motor via an adjustable safety ratchet clutch
- Vulkolan cleat pads ensure secure pallet transfer
- The motors and safety clutches are individually configured depending on the system requirements

AC - Indirect head drive



- Gearmotor with shaft journal
- Conveyor speeds between 4 to 15 m/min depending on the required cycle time of the pallets
- Location: left or right of the conveyor line
- The drive sprocket wheel is connected to the motor via an adjustable safety ratchet clutch
- Vulkolan cleat pads ensure secure pallet transfer
- The motors and safety clutches are individually configured depending on the system requirements

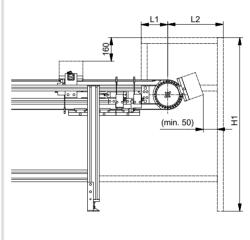


SPU 2040 Components

Protective device guard with pendulum flap

The protective device guard at the tails minimises the risk of injury for the operator. A pendulum flap is triggered when touched and stops the entire system. A cover between the flat top chain and the frame is available on request. A protective device guard without a pendulum flap in profile design or as a sheet metal hood is also optionally available.





Technical data		
Length L1 min.	1/2 x L _{WT} + 100 mm	
Length L2	individual depending on the pallet and workpiece fixture	
Height H1 min.	conveyor height H + H _{WT} + H _{WA} + 160	
Width	114 chain width: B_{WT} + 180 mm / 190 chain width: B_{WT} + 344 mm	
H _{WA} = workpiece fixture height		

Application Examples





SPU 2040, dual-line, 114 chain width with positioning unit



SPU 2040, single line, 190 chain width with pallet, pallet aluminium plate and SU 400 top stopper




SPU 2040, single line with 25/40 pallet and customer-specific workpiece fixture

Application Examples



SPU 2040, single line, 190 chain width with wide pallet, pallet aluminium plate and separation



SPU 2040, single line, 114 chain width with positioning unit




SPU 2040, single line with protective device guard with pendulum flap





SPU 2040, single line with separating function for manual loading and removal by robots



SPU 2040, double-line, 114 chain width with customer-specific pallet



SPU 2040, single line with customer-specific workpiece fixture

Application Examples



SPU 2040, single line with pallet separating function for supplying parts in a production facility



SPU 2040 interlink, dual-line with GUF-P 2000 belt conveyor as discharge belt for rejected parts




SPU 2040, double-line as infeed conveyor for dishwasher units





SPU 2040, double-line with separating function for supplying parts in an assembly and welding facility



SPU 2040, single line with positioning unit for manual removal during continuous operation



SPU 2040, single line with special chain and lateral positioning via roller strips



Maschinenbau Kitz GmbH Headquarters of the mk Technology Group

Ampèrestraße 18 53844 Troisdorf Germany

Phone +49 228 4598-0 info@mk-group.com